Current Student Survey Fall 2021

QUICK FACTS

84%

Very satisfied or satisfied at CUNY SPH

2.4 | 5.1

Years anticipated to complete master's | doctoral degree

85%

Employed, full-time (77%) or part-time (23%)

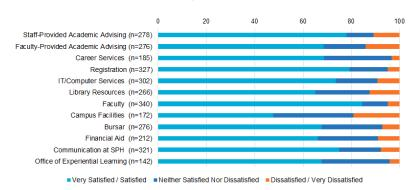
PURPOSE

Every year, CUNY Graduate School of Public Health and Health Policy (CUNY SPH) administers the Current Student Survey to gather data on student experiences to better understand their needs, as well as strengthen CUNY SPH's programs and services.

910 degree-seeking students received an invitation on October 20, 2021. 359 students responded to the survey, yielding a 39% response rate.

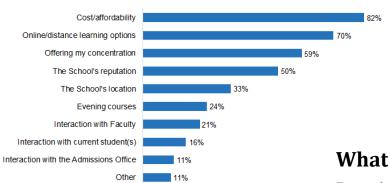
Level of Satisfaction with Services

For students who used a service, here is the distribution of satisfaction



Why Students Enroll At CUNY SPH

For students completing the survey, here are the share who cited each of these reasons as a factor influencing their decision to enroll



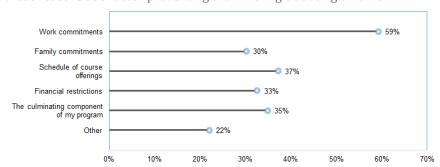
professionals; of those employed, 77% are working full-time.

The majority of CUNY SPH

students are working

What Prevents Students from Graduating

For students who are not on track, here are the share who cited each of these reasons as a factor preventing them from graduating on time



63%

On track to graduate in time planned



GRADUATE SCHOOL OF PUBLIC HEALTH & HEALTH POLICY